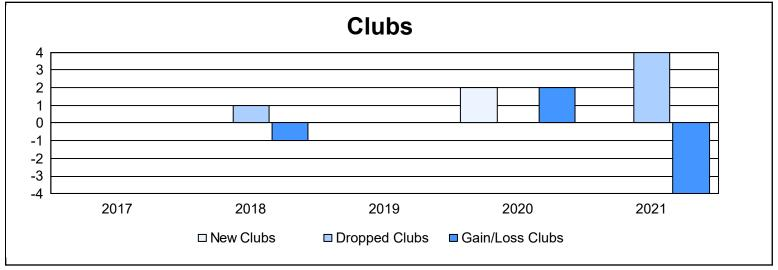
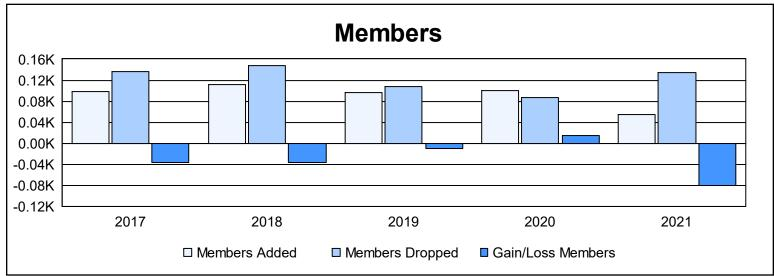
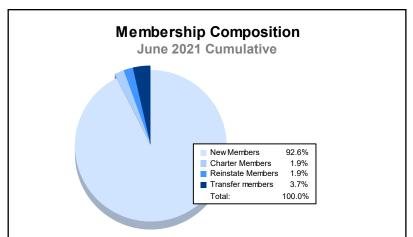
District 14 F

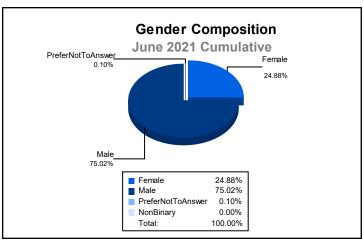
As of June 2021 Cumulative

Year	New Clubs	Dropped Clubs	Gain/ Loss Clubs	New Members	Charter Members	Reinstate Members	Transfer Members	Total Member Added	Total Members Dropped	Gain/ Loss Members
2016-2017	0	0	0	96	0	1	2	99	136	-37
2017-2018	0	1	-1	92	0	6	13	111	147	-36
2018-2019	0	0	0	92	0	0	5	97	107	-10
2019-2020	2	0	2	55	43	1	2	101	86	15
2020-2021	0	4	-4	50	1	1	2	54	135	-81
Average	0	1	-1	77	9	2	5	92	122	-30









MBR0065 Page 2 of 2 5/10/2022 2:53:32AM